VM, VE-Series, Directional Control Valves

Shown from left to right: VM32, VE33, VM33, VM43L, VE43



- Advance/Retract and Advance/Hold/Retract operation of single-acting and double-acting cylinders
- Manual or solenoid operation
- Pump mounting will retrofit on most Enerpac pumps
- Available "locking" option on VM Series valves for loadholding applications
- Standard "locking" feature on VE Series 3-position valves
- User adjustable relief valves allow the operator to easily set the working pressure

Venturi Valve Technology

- For fast return of single-acting gravity and springreturn cylinders
- Available as manual or solenoid valve on ZU4- and ZE-Series electric pumps
- Retrofit Venturi valve kits for field installation on existing ZU4- and ZE-Series electric pumps



Adjustable Relief Valve All valves feature several gauge ports for "system", A port and

B port pressure monitoring. User-adjustable relief valves are included on all models to allow the operator to easily set the optimum working pressure for each application. VM33 and VE43 valves include "System Check" feature, for more precise pressure holding and improved system control. The VM33 has

improved porting which provides faster cylinder retraction while motor is running.

Locking Valves

For applications that require positive load holding, VM-Series valves (except VM22 and VM32) are available with a pilot-operated check valve. This option provides hydraulic locking of the load until the valve is shifted into the retract position.

For Reliable Control of Single and Double-Acting Cylinders

Valve Operation	Used with Cylinder	Valve Type	
Manual	Single-acting	3-Way 2 Position	
Manual	Single-acting	3-Way 2 Position	
Manual	Single-acting	3-Way 3 Position, Tandem Center	
Manual	Single-acting ONLY	3-Way 3 Position, Tandem Center, Venturi Return Assist	
Manual	Double-acting	4-Way 3 Position, Tandem Center	
Manual	Single-acting	3-Way 3 Position, Tandem Center, Locking	
Manual	Double-acting	4-Way 3 Position, Tandem Center, Locking	
Solenoid 24 VDC	Single-acting	3-Way 2 Position	
Solenoid 24 VDC	Single-acting	3-Way 2 Position, Dump	
Solenoid 24 VDC	Single-acting ONLY	3-Way 3 Position, Tandem Center, Venturi Return Assist	
Solenoid 24 VDC	Single-acting	3-Way, 3 Position, Tandem Center	
Solenoid 115 VAC	Single-acting	3-Way, 3 Position, Tandem Center	
Solenoid 24 VDC	Double-acting	4-Way, 3 Position, Tandem Center	
Solenoid 115 VAC	Double-acting	4-Way, 3 Position, Tandem Center	

For remote valve applications, see page 142.

Pump Mounted Directional Control Valves



Assisted Return Pumps

To improve productivity

and plunger retraction,

and ZE-Series pumps feature Venturi valve technology to facilitate the faster return of single-acting gravity return cylinders. See details on **www.enerpac.com**

Enerpac offers valve configurations designed to accelerate your cylinder retraction speeds. ZU4

Model Number	Hydraulic Symbol	Schematic Flowpath			Weight
	oj ilizot	Advance	Neutral	Retract	(lbs)
VM22		P C			5.6
VM32					5.6
VM33					6.7
VM33VAC			P T		7.5
VM43					6.8
VM33L					10.7
VM43L				P B	10.8
VE32 ¹⁾			T P		8.7
VE32D ¹⁾					8.7
VE33VAC ¹⁾					22
VE33 ¹⁾					20.3
VE33-115					20.3
VE43 ¹⁾					20.3
VE43-115					20.3





Flow Capacity: 4.5 gal/min.

Maximum Operating Pressure: 10,000 psi



Assisted Return Pumps with Venturi Valve Technology

To improve productivity and plunger retraction, Enerpac

offers valve configurations designed to accelerate your cylinder retraction speeds, ZU4 and ZE-Series pumps feature Venturi Valve Technology to facilitate the faster return of single-acting gravity return cylinders. See valve type in ZU4 and ZE-pump ordering matrix on pages 109 and 115.

Venturi Valve Retrofit Kits

For field installation on existing ZU4, ZE and ZA-Series pumps, Retrofit Kits are available for manual and solenoid operated valves.

For Valve Model	For Valve Operation	Pendant
VM33, VM33L	Manual	VM33RVK
VE33	Solenoid	VUV5

¹⁾ When ordering Enerpac VE-Series solenoid valves, the pendant must be ordered separately for Z-Class Pumps See page 143 for product dimensions.

VC-Series, Directional Control Valves

▼ Shown from left to right: VC20, VC4L



Reliable Remote Control



Locking Valves

For applications that require positive load holding, VC and VM Series valves are available with a pilotoperated check valve. This

option provides hydraulic locking of the load until the valve is shifted into the retract position.

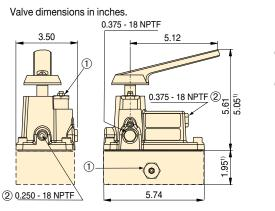
- Advance/Hold/Retract operation for use with single-acting or double-acting cylinders
- Return line kit included with remote valves

Valve Operation	Used with Cylinder	Valve Type	Model Number	Hydraulic Symbol	Schematic Flowpath			Weight (lbs)
					Advance	Hold	Retract	
Manual	Single Acting	3-Way, 3 Position, Tandem Center	VC3				• • • • •	6.4
Manual	Single Acting	3-Way, 3 Position, Tandem Center, Locking	VC3L			+		10.3
Manual	Single Acting	3-Way, 3 Position, Closed Center	VC15		P C		₽ _	6.4
Manual	Single Acting	3-Way, 3 Position, Closed Center, Locking	VC15L					10.3
Manual	Double Acting	4-Way, 3 Position, Tandem Center	VC4					6.4
Manual	Double Acting	4-Way, 3 Position, Tandem Center, Locking	VC4L					10.3
Manual	Double Acting	4-Way, 3 Position, Closed Center	VC20		A 🕇	A,ŧ,	A 🕇	6.4
Manual	Double Acting	4-Way, 3 Position, Closed Center, Locking	VC20L					10.3

Return line kit included with remote valves

VC, VM, VE-Series, Valve Dimensions

Pump Mounted Directional Control Valves



 User Adjustable Relief Valve
Auxiliary Port



Flow Capacity: **4.5 gal/min.** Maximum Operating Pressure:

10,000 psi

Gauges

System Components section for

a full range of gauges.

Minimize the risk of over-

loading and ensure long,

dependable service from

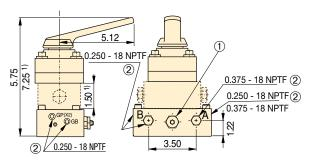
your equipment. Refer to the

Page:

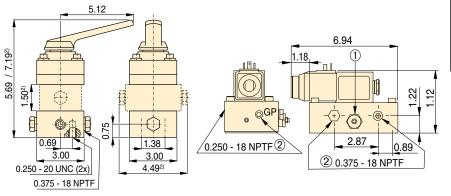
147



¹⁾VM22 only



VM33, VM33L, VM43, VM43L ¹⁾ VM33VAC, VM33L and VM43L only



VC3, VC3L, VC15, VC15L VC4, VC4L, VC20, VC20L VE32, VE32D

Fittings For additional fittings see the fitting page of the System Components section. Page: 153 Valving Help See Basic System Set-Up and Valve Information in our 'Yellow Pages' 239

²⁾ VC3L, VC15L, VC4L and VC20L only

Remote Manual Directional Control Valves

